



# Steps to apply for admission through the Online Admission system

Welcome to the online admission system prepared by TechnoDG.com. This document is aimed to provide you with a ready reference on the candidate's interface and the procedure for applying for admission through the online admission system.

We start with the welcome screen of the online admission system which provides the applicant/candidates with the following options.

We recommend using latest and updated browsers like **Google Chrome** or **Mozilla Firefox** for best experience.

P Your College: Online Ad		▲ – ¤ ×
← → C ① 192.168.0.115:8080/OnlieAdmission2017/aaaaaa/site/		☆ :
b YOUR COLI € 999999999 ⊠ exampler		c
IMPORTANT INSTRUCTIONS FOR CANDIDATES BEFORE APPLYIN	IG ONLINE	🏰 Register
Eligibility Criteria		a, Login
A candidate may apply for Honours if only following conditions are	e fulfilled :-	Get Registration SMS
<ol> <li>55% in the aggregate or 50% in the aggregate with 60% in subject.</li> <li>For SC/ST applicants eligibility criteria is 50% in the aggregate or 45% in the aggregate with 60% in sub-</li> </ol>		? How To Apply
Eligibility Criteria in Pass Stream :-	d	lelp Line
1. Qualifying marks Le. 30% marks in aggregate		19999999 <b>\</b>
Candidates are required to upload scanned copies of		
I) Passport size colour photo.(mandatory)		e
Terms and Conditions 1 Privacy Policy	Payment Policy I Disclaimer	
Website Design and Development Service Prov	ided by Techno Developers Group.	

- a) College Name
- b) Eligibility Criteria details & notices etc.
- c) New Candidates Registration button
- d) Applied Candidates Log in button
- e) College Helpline contacts

# How to Apply ?

To apply please click on the Register button and initiate the application process






## **Registration Step 1 of 1**

1) To begin the online registration process please Select the Course and Course Type from the dropdown lists. Marked with RED Border

	out completes	are e	ligible to apply for the	Frontiatio	Courses only	
Course Details						
A Local Designed Bio						
Select Course (*) 2021-2022-BSC ~	Application Typ		~	Caste (")	JNRESERVED)	~
2021-2022-000	The local second	190		ocajo	nnesenveby	
Applicant Basic Details						
Applicant Name (As per 10+2 Marksheet)	Mobile Number	(*)		Date of E	Birth (As per Board Docu	nent] (*)
(*)	8956230147			24-Juni	e-2007	
Ramesh Das						
Applicant 10+2 Details						
Board Name(")				Registrat	tion Number (*)	
WEST BENGAL COUNCIL OF HIGHER SEC	ONDARY EDUCAT	TION	*	123654		
Passing Year (*)	Admit Card Roll (*)			Admit Ca	ard Number (*)	
2021 ~	123654			1234		
10+2 Subject Marks (As per Marksheet)			Total Martin		Marks Obtained	
ENGLISH		-	Total Marks		Marks Obtained	
		-	Total Marks		Marks Obtained	
Subject BENGALI			100		75	
	1			102		1.50
Subject PHYSICS			Total Marks		Marks Obtained	
		•		•		
Subject			Total Marks		Marks Obtained	
CHEMISTRY	~	*	100	<b>.</b>	75	
Subject			Total Marks	( and a	Marks Obtained	Lines
MATHEMATICS	~	•	100		75	
Subject			Total Marks		Marks Obtained	
Select		×	Full Marks		Obtained Marks	
Marks in ENVIRONMETAL Subject	STUDIES / SCIEN	CEIS	not mandatory and not a Total Marks	applied in m	Marks Obtained	
ENVIRONMETAL STUDIES / SCIENCE			Full Marks in Obtained Marks			
Select Subjects You want to Apply						
Honours Program Course 1st Preference	Honours Progra	am Co	ourse 2nd Preference	Honours	Program Course 3rd Pre	ference
Select One	Select One		~	Select	One	~
Program Course Preference Select Preference						~
Bolou Pleidienco						
Undertake To abide by the provision of the Act, St appropriate action against me To abide by the provisions of the UGC To abide by the provisions of the UGC To at atend 75% of the classes to becom Tam acceptable to the system generat NB T Admitsion of a candidate will be cance In place of "Elective Subjects" it should (For Horours Course) Stelect three elective subjects for Cane Student's should not set complete things in the strength Stelect three elective subjects for Cane Student's should not set complete things of the strength Compensation has "English" then you ca Student can apply for maximum of the	Regulations, 2009 edigible for apper ed SIMS(s) sent fro sted if any of statem t be "Honours subj rail course. ects between the E mint opt for "Engliss (for Honours cou	on cu ing at mithls rent lis ects" Electiv sh" in v urses)	thing the mence of raggin the Examination. website to the mobile nur industriation of the mobile nur industriation of the mobile and in place of "Computison and in place of "Computison' subject option and Computison' Subject computison' Subject option may be done during the it	g in higher e nber i have ne form will ny subjects" Is. For e.g., 15,	ducational institution. provided. be rejected. It should be "Elective Sub If your Elective subject's	



2) Next provide the Applicant's Personal Details marked with Green Border.

Please type in the following details properly

- i) Applicant Name (As per 10+2 Marksheet) (\*)
- ii) Mobile Number (\*)
- iii) Date of Birth [As per Board Document] (\*)
- iv) Board Name(\*)
- v) Registration Number (\*)
- vi) Passing Year (\*)
- vii) Admit Card Roll (\*)
- viii) Admit Card Number (\*) [in Case of Board Name = "WEST BENGAL COUNCIL OF HIGHER SECONDARY EDUCATION"]
- ix) 10+2 Subjects [Marks Details]
- x) Desire Honours course
- xi) Desire Program course

Please note all the fields marked with \* are compulsory

After inserting all required data click on

Submit Details


To proceed next step as below

Here you find your application number and date of birth, keep this data for further reference.

our registration is sucessfull for Government General Degree College at Pedong Online Admission.
nd further communication will be made by the Application Number
aı


Now click on student login button marked with blue line to complete the full process of application.

Registration No.	
Male 1 and France	
Date Of Birth	
21 June 2007	
six - 2 = ?	
4	\$



After Successful login the below from is appear

Gandidato - Ramesh Das-					B Logo
				Application No - PED1883	56.333
Vocational Board Candidates an		General courses only			
	a cilgione rol				
Course		Course			
BSC		* HON	IOURS PROGR	AM	
pplicant Name					
Ramesh Das					
ather's Name		Mother's Name		Guardian Name	
A Ratan Das		👗 Ratna Das	٠	A Ratan Das	
ather's Occupation		Mother's Occupation		Annual Family Income	
Service		A House Wife		<b>&amp;</b> 50,001 TO 1,00,000	٠ .
lobile No.					
\$ 8956230147		** Your Registration confirmation	SMS will be ser	it to this mobile number	
Iternate Contact No		E-mail ID		Date Of Birth	
<b>Q</b> 2356897410		aramesh@ymail.cc		館 24-June-2007	
adhar No		Bank Name		Bank Address	
123645697412		làici		Sevoke Road	
ank Account No.		Bank IFSC Code		Bank MICR Code	
08020641254		ICIC10808		ICIC74532	
Address For Communication					
louse No./Street/Road	-	Area / Ward No.		Post Office	
145/2 8 Banamali Lane		23		Siliguri	12
illage/Town		Block		District	
Siliguri		Matigara		Darjeeling	12
olice Station		State		Pin Code	
Siliguri		West Bengal		734152	1
Permanent Address				<b>2</b> 0 mm	e as Above
louse No. / Street / Road		Area / Ward No.		Post Office	e as Aware
145/2 B Banamali Lane		23		Silguri	2
iliage/Town		Block		District	
Siliqui		Matigara		Darjeeling	100
Police Station	1000	State		Pin Code	5
Siligun		West Bengal		734152	1
Suillan	10.00	viesi beriga		134154	12
Applicant Other Details					
Sender		Blood Group		Marital Status	
MALE	v .	A+	~	SINGLE	· ·
eligion		Mother Tongue		Nationality	
HINDUISM	· .	BENGALI	~ ·	Indian	· .
		Other Specification		Physically Challenged	
conomic Status					



Aadhar and Bank related information (not compulsory)

- i) 12 digit Aadhar Number
- ii) Your bank name
- iii) Bank Address
- iv) Bank Account Number
- v) Bank IFSC Code
- vi) Bank MICR Code

# [Note: The above information may not be available in your form as it is populated as per the preference & processes of the respective college or university]


3) Please provide your communication address and permanent address


Address For Communication	n				
House No./Street	*	P.O	*	Ward No.	
Village/Town		Block		District	*
P.S	*	State	*	PIN	*
Permanent Address				Sa	me as Above
		E united			me as Above
House No./Street	*	P.O	*	Ward No.	
Village/Town	*	Block	]	District	
P.S	*	State	*	PIN	

### Please provide the following details of your address

- a) House No./Street Name
- b) Post Office (P.O)
- c) Ward No. (if any)
- d) Village/Town Name
- e) Block (if any)
- f) District Name
- g) Police Station (P.S)
- h) State
- i) PIN

To have the same address copied to the Permanent Address fields please have the option "**Same as Above**" Ticked/Checked. Else Untick/Uncheck the same to provide separate details for Permanent Address.






4) Applicant's Other Details

Religion Select Economic Status Select Tea Garden Residence	<ul> <li>*</li> <li>*&lt;</li></ul>	Select Blood Group Mother Tongue Select Other Specification Select	* + * .	Select Nationality Indian Physically Challenge No	r ed
Economic Status Select Tea Garden Residence One way approx. distance from	•	Select Other Specification Select		Indian Physically Challenge	
Economic Status Select Tea Garden Residence One way approx. distance from	•	Other Specification		Physically Challenge	
Select Tea Garden Residence One way approx. distance from		Select	×		ed
Tea Garden Residence One way approx. distance from			*	No	
One way approx. distance from	residen				
<ul> <li>I undertake</li> <li>To abide by the provision may take appropriate ac</li> </ul>		Act, Statutes, Ordinances, Regi inst me.	ulations and R	iles of the College Failing	which the Coller
		UGC Regulations, 2009 on cu	Irbing the men	e of ragging in higher edu	ucational instituti
		become eligible for appering at			
	ystem ge	enerated SMS(s) sent from this	s websile to the	mobile number i nave pro	ovided.
NB:	e will be	canceled if any of statement is	found incorre	t. Incomplete form will be	rejected.
<ol> <li>Admission of a candidat</li> </ol>		e subjects combination and two			
2. Students must select on				ary Subjects For eq. if you	ur Elective suble
<ol> <li>Students must select on</li> <li>Students should not select</li> </ol>	ect simila	r subjects between the Elective ou cannot opt for "English" in C	- 12 N		ar Elective subje

- i) Select your gender
- ii) Select your blood group
- iii) Select your marital status
- iv) Select your religion
- v) Select your mother language
- vi) Select your Nationality
- vii) Select your Economic Status [APL or BPL]
  - i. If you are in BPL [Below Poverty Level] category you must put your BPL card number
- viii) Select other specification [If you are a cadre of NSS or NCC or if you area recognised sports person, in case of sports person the institute may asked for a physical certificate issued by Govt./Renowned sports authority.]
- ix) Select your Physically Challenged Status [Whether you are Physically Challenged or not]
  - i. If you are a Physically Challenged person then you must put your Physically Challenged certificate number for verification.
- x) If you are a Residence of Tea garden then Tick on Check box, and declare the Name of Tea Garden
- xi) Before you proceed next step by clicking on Submit Button, you have to tick checkbox just beside "I undertake" and confirm agreeing to the term of the admission to the institute and the online admission system.
- xii) Click on "Submit" to save and proceed.



## **Registration Step 2 of 4**

oplicant Academic Details							
	Board	where a		The second se	ar Of Pass	_	
10+2 School Name ·	Select B	Date			Select	٠	
ream 10+2 Roll No.				10+2 Registration No.			
Select Stream • • 10+2 Roll No	10+2 Roll No +			10+2 Registration No +			
egory Major Indian L	Major Indian Language for Part III						
	Select v .						
rovide Your 10+2 Subject & marke as per Mark sheet vject		Total Marks		Marks Obtained			
Provide Your 10+2 Subject & marks as per Mark sheet bject ENGLISH Select		Total Marks 100 100	•	Obtained Marks		•	
rovide Your 10+2 Subject & marks as per Mark sheet bject Seleci Seleci	•	Total Marks 100 100 100		Oistained Marks Oistained Marks Oistained Marks		•	
rovide Your 10+2 Subject & marks as per Mark sheet bject Seleci Seleci	•	Total Marks 100 100		Obtained Marks		•	
Provide Your 10+2 Subject & marks as per Mark sheet bject Select Select Select	•	Total Marks 100 100 100	•	Oistained Marks Oistained Marks Oistained Marks		•	
Provide Your 10+2 Subject & marks as per Mark sheet bject NGLISH	* * * * * *	Total Marks 100 100 100 100 100 100 100 100	•	Obtained Marks Obtained Marks Obtained Marks Obtained Marks		•	

- i) Your last attended School Name from where the applicant has passed Higher Secondary (HS/10+2)
- ii) Select your Higher Secondary Board Name
- iii) Select the year of passing Higher Secondary Examination
- iv) Select your stream [Science, Arts or Commerce etc.]
- v) Your Higher Secondary Roll number.
- vi) Your Higher Secondary Registration Number
- vii) Select your category [General/Unreserved, SC, ST, OBC A or OBC B etc.]
  - i. If you are applying under any reserved category (i.e. other than General/Unreserved category) then please mention your respective category certificate number.
- viii) Select your Major Indian Language [MIL] for part III
- ix) Please provide your higher secondary examination marks appropriately as displayed in your marksheet.
- x) Select the **Subject name** from the list, provide the **Total Marks** of the Examination and then the marks Obtained by the candidate appropriately.
- xi) A few subjects may be preselected as mandatory subjects for the course selected.
- xii) Please provide your actual marks as per your marksheet only. DO NOT input percentage or average marks. The system shall calculate the same as per its set criteria appropriately.
- xiii) Also below put the marks of Environmental Science/Study subject in same manner above this is not mandatory and also not applied in merit calculation.




# **Course & Subject Selection (CBCS Based)**

- a) Based on the 10+2 (HS) marks provided and the criteria set by the respective colleges & universities, the Subject/Course/Stream options where the candidate is eligible to apply for admission shall be populated.
- b) Select your desired Course and CBCS Subject preferences accordingly.

Please note that any modification on the 10+2 (HS) subject marks would again revalidate the eligibility of the opted courses and CBCS subjects. Please verify and select your preferences again.

st Preference		2nd Preference		3rd Preference	
HISTORY	•	ENGLISH	¥	GEOGRAPHY	¥
GE1 Se	em 1 and 2	GE1	Sem 1 and 2	GE1	Sem 1 and 2
ECONOMICS	•	NEPALI	*	ENGLISH	
GE2 Se	em 3 and 4	GE2	Sem 3 and 4	GE2	Sem 3 and 4
POLITICAL SCIENCE	Ŧ	PHILOSOPHY	•	POLITICAL SCIE	NCE •
AECC1	Sem 1	AECC1	Sem 1	AECC1	Sem 1
ENVIRONMENTAL STUD	DIES V	ENVIRONMENT	TAL STUDIES 🔻	ENVIRONMENT	AL STUDIES 🔻
AECC2	Sem 2	AECC2	Sem 2	AECC2	Sem 2
ENGLISH	v	ENGLISH	*	HINDI	¥

B.A. GEN		
	Select one Subject form e	ach of the sections below.
DSC1		Sem 1 t
GROUP 1	GROUP 2	GROUP 3
O BENGALI		GEOGRAPHY
ENGLISH		PHYSICAL EDUCATION
	O HISTORY	O POLITICAL SCIENCE
O NEPALI		SOCIOLOGY
⊖ SANSKRIT		
DSC2		Sem 3 an
GROUP 1	GROUP 2	GROUP 3
BENGALI	O ECONOMICS	⊖ GEOGRAPHY
ENGLISH		O PHYSICAL EDUCATION
O HINDI	O HISTORY	O POLITICAL SCIENCE
O NEPALI	O PHILOSOPHY	SOCIOLOGY
SANSKRIT		



LCC1	Sem 1 and 3
GROUP 1	
O BENGALI	
HINDI	
O NEPALI	
⊖ SANSKRIT	
LCC2	Sem 2 and 4
GROUP 1	
ENGLISH	
AECC1	Sem 1
GROUP 1	
ENVIRONMENTAL SCIENCE	
4500	
AECC2	Sem 2
GROUP 1	
O BENGALI	
⊖ ENGLISH	
O NEPALI	
⊖ SANSKRIT	
GE1	Sem 5
GROUP 1	
○ ECONOMICS	
ECONOMICS     EDUCATION	

#### Legends:

- CC / DSC: Core Course for Honours / Discipline Specific Core Course for Program
- GE: General Elective
- LCC: Language Core Course
- AECC: Ability Enhancement Compulsory Course

Click on the "Submit" button to save.

# SUBMIT

On clicking the "Submit" button the form shall be checked for the details provided and you shall be prompted for the missing or improper compulsory field data for review and submission. If all the details are completed properly then the registration will proceed to next step.



# **Registration Step 3 of 4**

#### Documents upload section

Candidate : XXXXXXXXXXX					Application No : XXXXXXXX
Upload Restrictions : File Types: (.jpg, .jpeg, .gi Please choose file the click on Upload Button to			Not More than <b>250</b> .	DO KB	
Upload Your Colour Photo	*	Choose File	No filhosen	1 Upload	
Your Signature	•	Choose File	No filhosen	🛓 Upload	
Class Xth Admit Card	*	Choose File	No filhosen	🛓 Upload	
Class XIIth Mark Sheet	*	Choose File	No filhosen	🛓 Upload	
wn Caste Certificate in case of SC, ST and OBC candidates or Medical Certificate wherever applicable		Choose File	] No filhosen	1 Upload	

i) To upload your photo please ensure that you have the soft copy of the photo already stored on your PC. Click on the "Choose File" or "Browse" button to explore your PC.

C	Ope	n		×
🛞 🎯 👻 🕇 😫 🕨 This PC	<ul> <li>Pictures</li> </ul>	~ C	Search Pictures	Q
Organize 👻 New folder			<b>I</b> • [	
ConeDrive ConeDrive Homegroup This PC Music Pictures Videos	ample-photo.jp g			
File name:	sample-photo.jpg	~	All Files	¥
			Open 🔽 Ca	ncel



- ii) Please navigate to the appropriate location and select the appropriate image of your passport sized photo and click Open. You may also double click on the image to select and open at once.
- iii) The select window shall close and the image shall be uploaded. The upload confirmation along with the "View" button will be visible.

Upload Your Photo		Choose File sampljpg	✓ Uploaded	👁 View
	Docu	ment Upload Success		

# **Upload Documents:**

Please follow the similar process as explained above to select the scanned copies of the required documents as mentioned for uploading.



# **Registration Step 4 of 4**

The Step 4 of registration provides option to process and finalized the application.

<b>ep 4 :</b> Finalize	🕒 Logo
andidate Name: XXXXXXXXX SSSS	Application No: XXXXXXXXXXXXXXXXXXXXXXXXXXXXXXXXXXX
Important Note :	
	he Final Submission the Application data can be modified. So please
2. Application data can be changed before Final Submission. After 1	he Final Submission the Application data can be modified. So please
<ol> <li>Application data can be changed before Final Submission. After t make the necessary changes (If needed) before final submission.</li> </ol>	he Final Submission the Application data can be modified. So please
	he Final Submission the Application data can be modified. So please

Once you "Confirm and Submit Application" you will find the application from to print

